rapido

R

quality designer levers by

atlantic uk



Do you have clients looking for premium minimalistic slim rose door levers?

We do... That's why we are so enthused about this innovative range of Premium European designer levers.

This selection of timeless models, is made unique by the all-new minimal 5S Line 5mm sprung rose, and enhanced by up to 12 beautiful finishes.

Ultimately modernistic, totally on trend and stunning, Tupai rapido is exactly what you need to create a sensational design statement.

Our Tupai products are manufactured to the highest of standards and will add that distinctive finishing touch to your project.

Many of the designs and finishes are available with quick 1 to 2 week lead times at Atlantic UK, with custom levers being available within 6 to 8 weeks.





rapido



Page 8

- Premium Designer Levers on 5mm Slimline Rose
- _ Modern & Elegant Finishes
- _Stunning minimal designs completing the minimalist look

retaline

Page 18

- _ Rich designer aesthetics
- _Bespoke rectangular feature rose
- _Enhanced by any of the 5 modern finishes



atlantic uk architectural hardware

VERSALINE

Page 28

- Versaline... because normal is so overrated
- _ Define your style
- Versitality at its highest
- Customise these levers and let your imagination run wild



quadraLINE

Page 36

- _Beautiful simplistic style
- _ Sleek & straight lines
- Designed for modern and minimalist interiors



Page 40

- Refined curved levers
- Graceful and on trend
- From classic looks that never go out of style,
- to bold contemporary designs





rapido

rapido finish guide

_ Lead times are up to two weeks.

PC bright polished chrome TT titanium PL pearl nickel MB pearl black SC satin chrome BSN black satin nickel

special finish guide available for made-to-order levers

_ Due to the hand-crafted nature of these custom made-to-order products, lead times are 6 to 8 weeks. Price on application.

PSS polished stainless steel **SSS** satin stainless steel **PB** polished brass PVD matt copper PVD shining copper PVD anthracite PVD satin nickel PVD polished brass





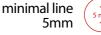
DESIGN IS NOT FOR PHILOSOPHY IT'S FOR LIFE

Issey Miyake



The stunning premium Tupai 5S Line designer levers feature a 5mm slimline sprung rose. These timeless designs are enhanced by a selection of elegant finishes to complete the minimalist look.

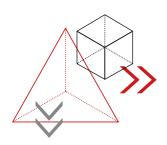












5S LINE

REF. TAVIRA



(T3098R5STT) titanium

_ This ageless design will never cease to appeal to those with a discerning taste. A perfect door lever for modern minimalist interior decor, benefiting from a 5mm slimline rose to complete this look.



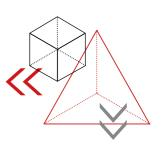


5 mm

(T3098R5SSC) satin chrome



(T3098R5SMB) pearl black



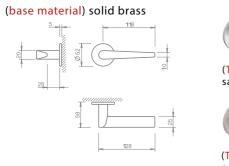
_ REF. TORRAO





(T1967R5SPC) bright polished chrome

_ The Torrao designer door lever on 5mm slimline rose provides a stylish, stand out and cutting-edge design. Torrao is available in fresh and modern finishes that complement the lever.





(T1967R5SSC) satin chrome



(T1967R5SPL) pearl nickel

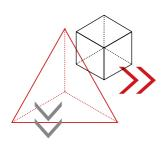


(<mark>T1967R5STT</mark>) titanium



(T1967R5SMB) pearl black





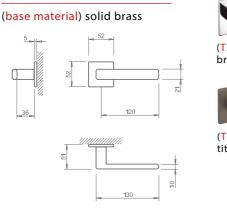
5S LINE

_REF. PORTEL



(T3095S5SMB) pearl black

_ An aesthetically pleasing design that offers sleek, straight lines which complement the modern shades of polished chrome or satin chrome, as well as a warmer pearl nickel.





bright polished chrome



(T3095S5STT) titanium

atlantic uk



(T3095555SC) satin chrome

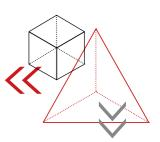


(T3095S5SPL) pearl nickel



(T3095S5BSN) black satin nickel





_ REF. CANHA



(T4007S5SC) satin chrome

_ Canha is a timeless classic with a contemporary twist, providing an outstanding finish to your home & interior design.

(base material) solid brass



(T4007S5SPC) bright polished chrome



(<mark>T4007S5SPL</mark>) pearl nickel



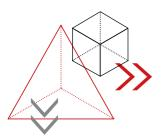
(<mark>T4007S5STT</mark>) titanium



(T4007S5SMB) pearl black



(<mark>T4007S5SBSN</mark>) black satin nickel



_ REF. KEY ESCUTCHEON _ TESCKS5S





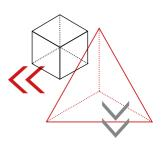
(TESCKS5SSC) satin chrome

(base material) solid brass (dimensions) (width/height) 52mm (depth) 5mm (unit) sold in pairs



_ REF. EURO ESCUTCHEON _ TESCES5S





_ REF. KEY ESCUTCHEON _ TESCKR5S





(TESCKR5SPC) bright polished chrome



(TESCKR5SPL) pearl nickel

(TESCKR5SMB) pearl black

(TESCKR5SSC) satin chrome

(base material) solid brass (dimensions) (width/height) 52mm (depth) 5mm (unit) sold in pairs

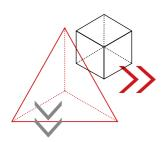
_ REF. EURO ESCUTCHEON _ TESCER5S



(TESCER5SSC) satin chrome

(base material) solid brass (dimensions) (width/height) 52mm (depth) 5mm (unit) sold in pairs





_ REF. WC TURN & RELEASE _ TWCR5S



(TWCR5SSC) satin chrome

(base material) solid brass (dimensions) (rose width/height) 52mm (rose depth) 5mm (projection) 26mm

_ REF. WC TURN & RELEASE _ TWCS5S





Tupai Square 5S Line - Assembly



Tupai Round 5S Line - Assembly



THE DETAILS ARE NOT THE DETAILS. THEY MAKE THE DESIGN.

Charles Eames



Rich designer aesthetics. Bespoke rectangular feature rose. Enhanced by any of the 5 modern finishes.





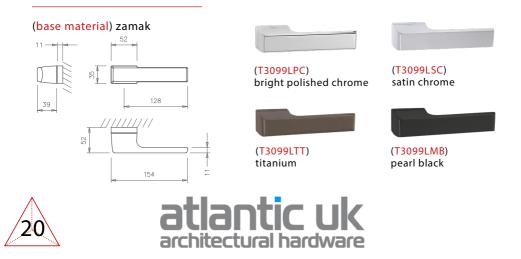






(T3099LPL) pearl nickel

_ Tupai Panela stands out as a wide yet refined lever that has a sleek, straight facade complimenting the modern & fresh satin chrome finish and equally ontrend warm & industrial finish of pearl nickel.








(T3094LTT) titanium

_ Sabrosa boasts a contemporary and unique design. This lever has a rich designer look and feel, whether in titanium or satin chrome.





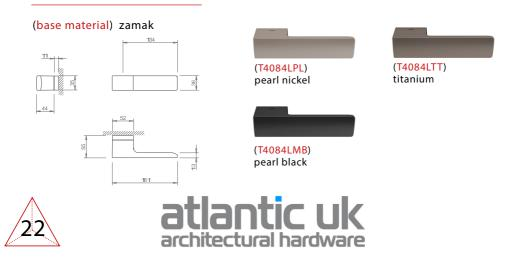


_ REF. CARTELLE



(T4084LSC) satin chrome

_ A slim rectangular lever with modern straight edges on rectangular rose with concealed fixings. Stunning in the stylistic satin chrome or in the warm hues of pearl nickel.










(T3098LPC) polished chrome

_ Tavira designer lever on rectangular rose looks sleek and minimal. Ideally suited to a modern decor scheme in contemporary style homes.



retaline

_ REF. RILLO



(T2275LPC) bright polished chrome

_ A contemporary door lever on rectangular rose with simple straight lines, perfect for a neat finish in contemporary minimalist decor.



retaline

_ REF. KEY ESCUTCHEON _ TESCKL



(TESCKLMB) pearl black

(base material) zamak (dimensions) (width) 52mm (height) 35mm (depth) 11mm (unit) sold in pairs bright polished chrome (TESCKLSC)



(TESCKLTT) titanium

(TESCKLPC)

satin chrome



(TESCKLPL) pearl nickel

> For Euro Escutcheons use TESCES(finish)

_ REF. WC TURN & RELEASE _ TWCL



architectural hardware







Versaline... because normal is so overrated. Customise these levers and let your imagination run wild. With a rectangular feature rose, and an unlimited selection of decorative plates, Versaline is like no other. Versatility at its highest.





DEFINE YOUR STYLE

CUSTOMISE AS YOU WISH





_ REF. TOBAR



(T3089LWHTT) titanium

_Tobar is a truly versatile designer showpiece with both lever finish and decorative plate adaptable to your taste.

Choose your desired finish of lever and then select a finish for the decorative plate. The plate colour in the images below is white. Alternatively, purchase without a decorative plate and style to suit your home interiors.





_ REF. DECORATIVE PLATES TO FIT TOBAR

(<mark>T3089L<u>SSS</u>PL</mark>) satin stainless steel
(<mark>T3089L<u>PSS</u>PC</mark>) polished stainless steel
(<mark>T3089L<u>WH</u>SC</mark>) white
(<mark>T3089L<u>MB</u>TT</mark>) black

_Choose a finish for the decorative plate that suits your design style.

Get in touch for more customised made-to-order options.





_ REF. JOSA



(T3084LSSSSC) satin chrome

_Customise our Josa lever on rose entirely to suit your decor. The possibilities are endless. Select a finish of lever and a matching or complementary decorative plate. Alternatively purchase without a decorative plate and style to suit your home interiors.

Choose your finish of lever and then select a finish for the decorative plate.





_ REF. DECORATIVE PLATES TO FIT JOSA

(T3084L <u>SSS</u> TT) satin stainless steel
(T3084L <u>PSS</u> PL) polished stainless steel
(T3084L <u>WH</u> TT) white
(T3084L <u>MB</u> TT) black


_Choose a finish for the decorative plate that suits your design style.

Get in touch for more customised made-to-order options.





_ REF. KEY ESCUTCHEON _ TESCKL



(TESCKLMB) pearl black

(base material) zamak (dimensions) (width) 52mm (height) 35mm (depth) 11mm (unit) sold in pairs

For Euro Escutcheons use TESCES(finish)

(TESCKLPC)

(TESCKLSC) satin chrome

(TESCKLTT) titanium

(TESCKLPL)

pearl nickel

bright polished chrome

_ REF. WC TURN & RELEASE _ TWCL







REAL COMFORT, VISUAL AND PHYSICAL, IS VITAL TO EVERY ROOM.

Mark Hampton



Sleek & straight lines. Beautiful simplistic style. Designed for modern and minimalist interior decor.





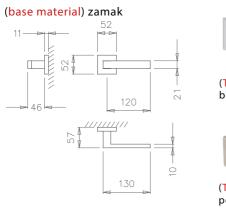


_ REF. RILLO



(T2275STT) titanium

_Rillo is sleek and minimalistic, perfect for functional contemporary living, and is totally on trend.





(T2275SPC) bright polished chrome



(T2275SPL) pearl nickel



(T2275SSC) satin chrome



(T2275SMB) pearl black





_ REF. KEY ESCUTCHEON _ TESCKS



(TESCKSMB) pearl black

(base material) zamak (dimensions) (width/height) 52mm (depth) 11mm (unit) sold in pairs

(TESCKSPC) bright polished chrome (TESCKSSC) satin chrome (TESCKSTT) titanium

(TESCESPC)

(TESCESSC) satin chrome (TESCESTT) titanium (TESCESPL) pearl nickel

bright polished chrome



_ REF. EURO ESCUTCHEON _ TESCES



(TESCESMB) pearl black

(base material) zamak (dimensions) (width/height) 52mm (depth) 11mm (unit) sold in pairs







_ REF. WC TURN & RELEASE _ TWCS





(TWCSPC) bright polished chrome



F

(TWCSSC) satin chrome



(TWCSPL) pearl nickel

(TWCSMB) pearl black


(TWCSTT) titanium

(base material) zamak (dimensions) (rose width/height) 52mm (rose depth) 11mm (projection) 23mm



BE FAITHFUL TO YOUR OWN TASTE, BECAUSE NOTHING YOU REALLY LIKE IS EVER OUT OF STYLE.


Billy Baldwin



Refined curved levers. Graceful and on trend. From classic looks that never go out of style to bold contemporary designs.











_ REF. TURIS



(T2732STT) titanium

_The Turis door handle has a unique 8mm thin lever and sits on a modern square rose. Available in fresh metallic finishes of polished or satin chrome and also warm tones of pearl nickel.

architectural hardware





(T2732SSC) satin chrome







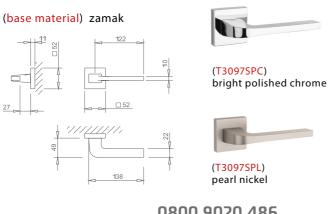
curva line

_ REF. VALBONA



(T3097SSC) satin chrome

_A substantial and charismatic handle that curves around from the square rose and grows into a elegant lever.







(<mark>T3097STT</mark>) titanium





_ REF. ADRA



(T293RPC) bright polished chrome

_Adra is a simple but beautifully designed door handle on rose, with a lever that allows easy and comfortable grip.









curvaline

_ REF. KEY ESCUTCHEON _ TESCKS



(TESCKSMB) pearl black

(base material) zamak (dimensions) (width/height) 52mm (depth) 11mm (unit) sold in pairs

_ REF. EURO ESCUTCHEON _ TESCES



(TESCESMB) pearl black

46

(base material) zamak (dimensions) (width/height) 52mm (depth) 11mm (unit) sold in pairs







curva line

REF. KEY ESCUTCHEON TESCKR





(TESCKRPL) pearl nickel

(TESCKRMB) pearl black

(TESCKRSC) satin chrome

(base material) zamak (dimensions) (width/height) 52mm (depth) 11mm (unit) sold in pairs

_ REF. EURO ESCUTCHEON _ TESCER





(TESCERPC) bright polished chrome

(base material) zamak dimensions) width/height) 52mm depth) 11mm (unit) sold in pairs





_ REF. WC TURN & RELEASE _ TWCS





(TWCSTT) titanium

(base material) zamak (dimensions) (rose width/height) 52mm (rose depth) 11mm (projection) 23mm

_ REF. WC TURN & RELEASE _ TWCR



(TWCRSC) satin chrome

(base material) zamak (dimensions) (rose width/height) 52mm (rose depth) 11mm (projection) 23mm







(TWCRPC) bright polished chrome



(TWCRTT) titanium

(TWCSPC)

(TWCSSC) satin chrome

(TWCSPL) pearl nickel

(TWCSMB) pearl black

bright polished chrome



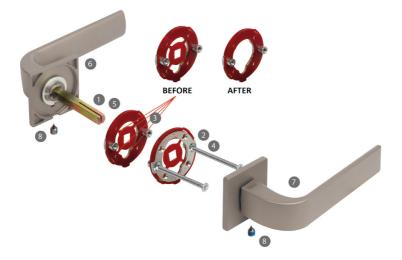
(TWCRMB)



pearl nickel

technical information

_ REF. Lever Fitting Information



Set the 8mm square spindle according to figure 2A below.
Set the adapter with through holes
Set the adapter with thread
Adjust and screw the two M4 screws
Break and remove inside parts in both plastic adapters (see pictures)
Apply handle with the plate bottom up, adjust and press against the door until you hear "click"
Screw the M6 threaded pins into the square spindle

REF. Door Drilling

With or without embedded fittings in the door.















inspiration



For custom made-to-order levers, do not hesitate to get in touch! Due to the hand-crafted nature of these products, lead times will be four to six weeks. Price on application.











quality designer levers by atlantic uk architectural hardware